

www.linwave.co.uk

Ka Band Block Upconverter (BUC) 29.0 to 30.0GHz

LW30-797781

TYPICAL APPLICATIONS

- Next generation Sat Comm Systems
- Airborne, Man pack, Flyaway applications
- Can be used in conjunction with Linwave or third party power amplifiers

PRODUCT FEATURES

- IESS 308/309 compliant
- Adjustable gain
- Temperature compensated
- **GUI** controlled
- iDirect OpenBMIP™ Standard compatible
- Integral high performance output filtering

GENERAL DESCRIPTION

The LW30-797781 is a high performance low power BUC designed for use with external power amplifiers or integration into customers' systems. The design allows for flexibility in the customers' requirements with a number additional features being available.

Extended temperature range and harsh environment models are also available. Please contact factory for alternative connector and frequency options.



ELECTRICAL CHARACTERISTICS - Operational $T_A = 25$ °C, 50Ω System (unless otherwise noted)

PARAMETER	MIN	TYP	MAX	UNITS
IF Input frequency	950		1950	MHz
Output Frequency	29.0		30.0	GHz
Small signal gain		30		dB
Output power (P1dB)	+8			dBm
Third Order Intercept Point		+18		dBm
Input Return Loss		14		dB
Output Return Loss		10		dB
Noise Figure (maximum gain)		8		dB
Gain ripple over frequency (1GHz band, fixed temperature)			3	dB p-p
Gain ripple over temperature (fixed frequency)			3	dB p-p
Gain Control range		20		dB

Linwave reserves the right to make changes, without notice, in the products, including circuits, standard cells, and/or software, described or contained herein in order to improve design and/or performance.

Data sheet v1

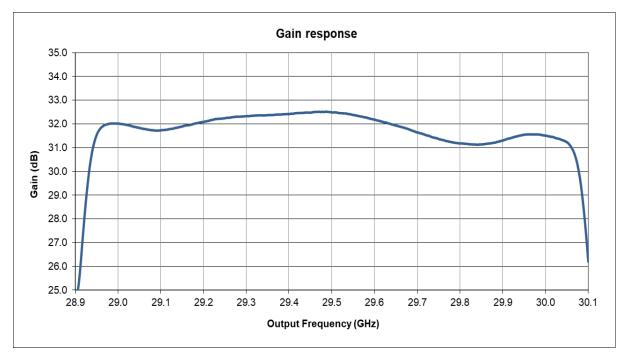
Website: www.linwave.co.uk

PARAMETER	MIN	TYP	MAX	UNITS
Spurious Outputs (Signal related in band)		-60		dBc
Spurious Outputs (LO leakage)		-45		dBc
Frequency reference (external on L band input)		50		MHz
Phase Noise 100Hz offset from carrier			-50	dBc/Hz
1kHz offset from carrier			-75	dBc/Hz
10kHz offset from carrier			-85	dBc/Hz
100kHz offset from carrier			-95	dBc/Hz
1MHz offset from carrier			-105	dBc/Hz
10MHz offset from carrier			-112	dBc/Hz
Power Consumption (+12V)			14	W
Operating temperature range	-40		70	°C
Storage temperature range	-40		85	°C

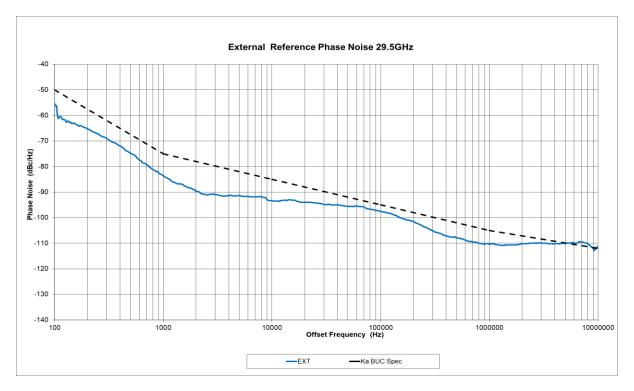
MECHANICAL CHARACTERISTICS

PARAMETER	VALUE	UNITS
Dimensions excluding connectors (typ)	130 x 112 x 34 (L x W x H)	mm
Weight (max)	550	g
IF/RF connectors	IF - SMA female, RF - K Type female	1
Control/Power connector	15 pin Micro D socket	-
Cooling	Conduction cooled	-

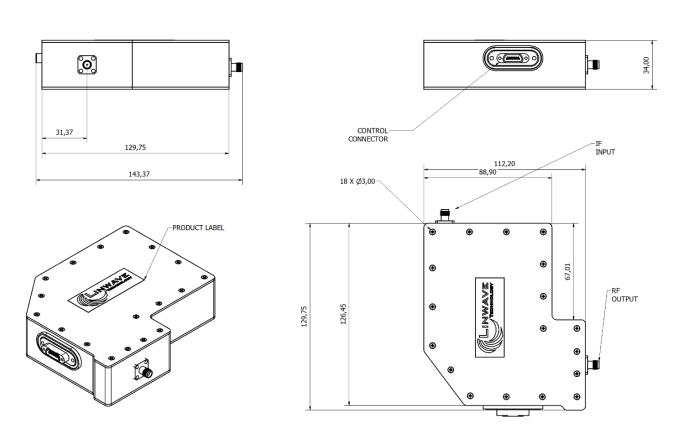
PERFORMANCE DATA



Linwave reserves the right to make changes, without notice, in the products, including circuits, standard cells, and/or software, described or contained herein in order to improve design and/or performance.



MECHANICAL OUTLINE



Linwave reserves the right to make changes, without notice, in the products, including circuits, standard cells, and/or software, described or contained herein in order to improve design and/or performance.